Appendix H

ESATAN Thermal Modelling Suite Product developments

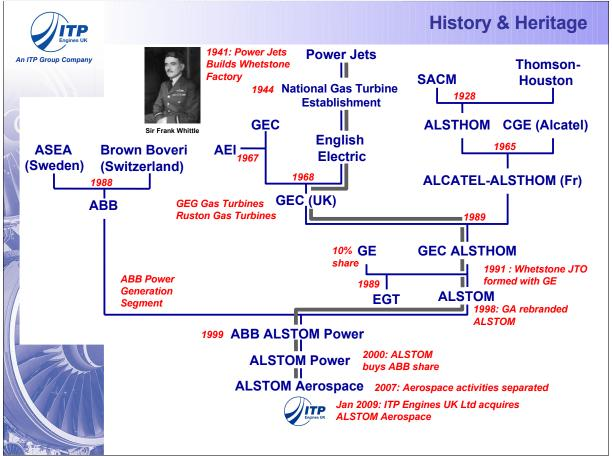
Henri Brouquet (ITP-UK, United Kingdom)

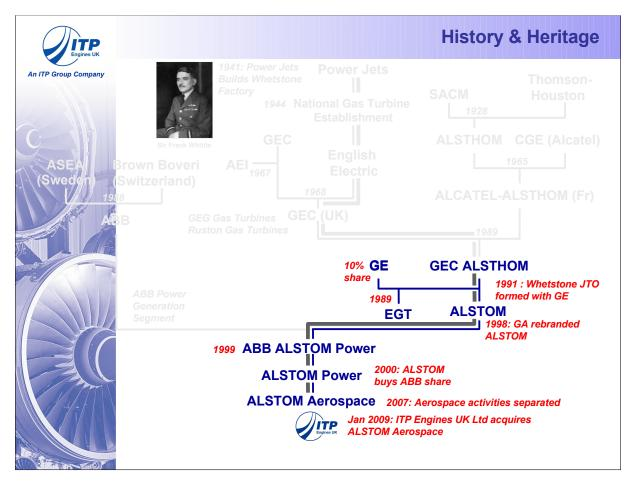
106	ESATAN Thermal Modelling Suite –	– Product developments
A	Abstract	
Overview of new features introduced in the latest versions of ESATAN-TMS.		

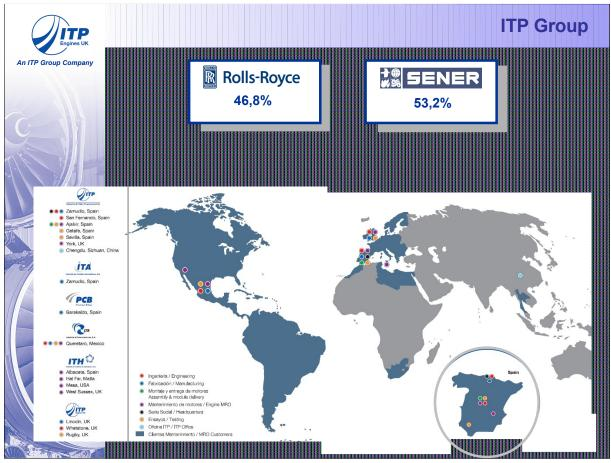



ESATAN Thermal Modelling Suite Development Status 2009


Henri Brouquet October 2009



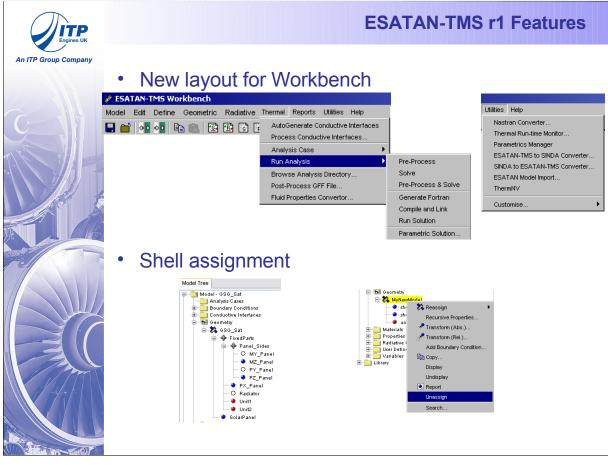


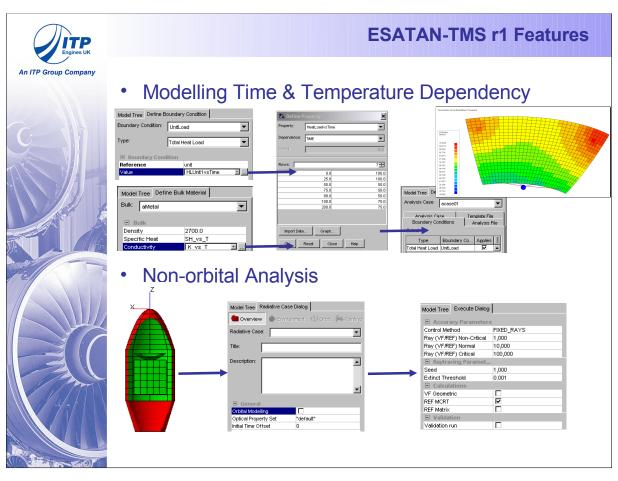















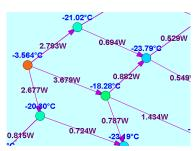


Maintenance Activity

- ESATAN-TMS Thermal if now fully double precision
- Support for HDF results data file
 - New DMPTMD routine

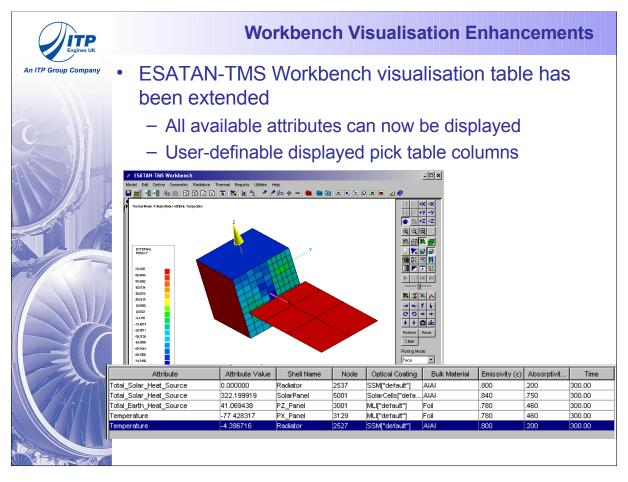
ThermNV new display unit label

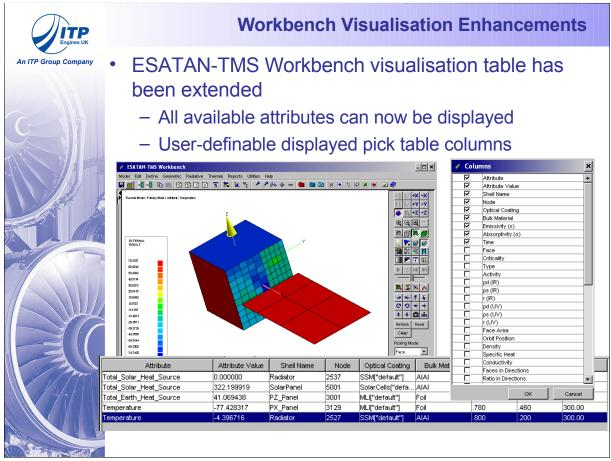
Improvement for SLCRNC

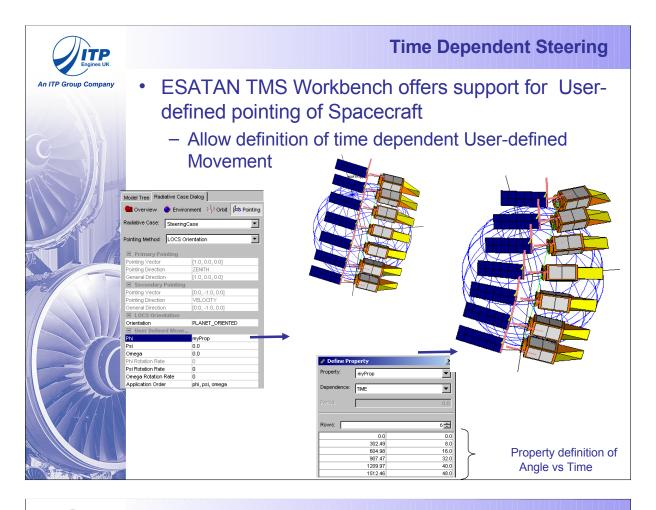




Additional Work after 2008 workshop (user request)









Coordinate Output

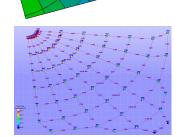
- ESATAN-TMS Workbench extended to output thermal node coordinates
- ESATAN-TMS Thermal extended to add the nodal entities FX, FY and FZ to thermal nodes
- ThermNV extended to include new layout option.

```
$NODES

D2 , T = 0.0,
    C = 0.000000 * Cp_19 * Dens_19,
    A = 1.000000, ALP = 0.160000, EPS = 0.780000,
    FX = 0.500000, FY = 0.500000, FZ = 1.00000;

D3 , T = 0.0,
    C = 0.000000 * Cp_7 * Dens_7,
    A = 1.000000, ALP = 0.160000, EPS = 0.780000,
    FX = 0.500000, FY = 0.000000, FZ = 0.500000;

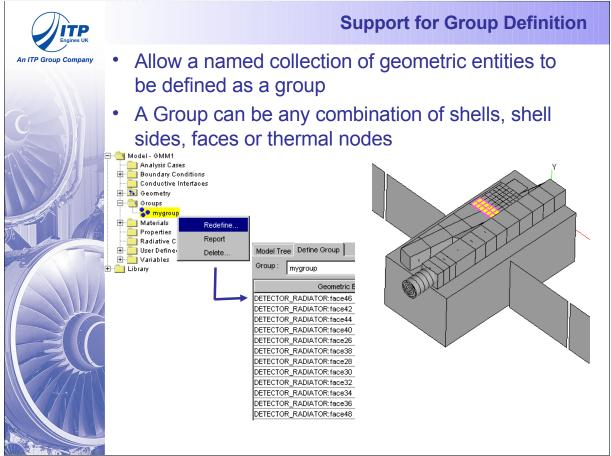
D4 , T = 0.0,
    C = 0.000000 * Cp_13 * Dens_13,
    A = 1.000000, ALP = 0.160000, EPS = 0.780000,
    FX = 1.000000, FY = 0.5000000, FZ = 0.5000000;
```

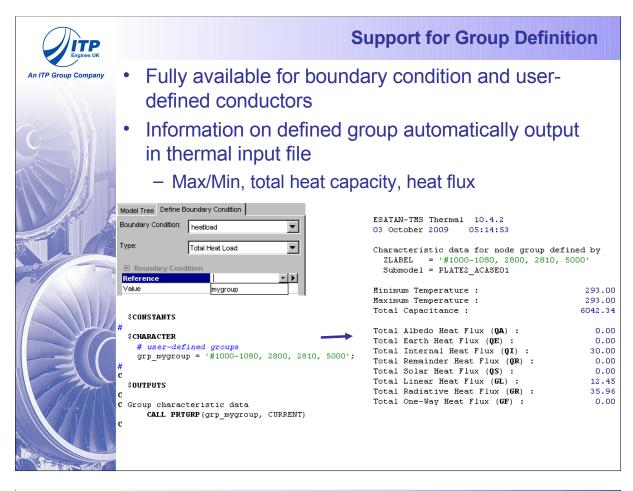




ESATAN-TMS r2 September 2009

Features







Performance and Scalability Improvement

- Performance and Scalability for radiative calculation and the analysis file output
- Excellent results achieved (Acceptance model on Linux)
 - >40% Reduction in associated file size
 - >70% reduction in peak memory usage

